

4

11

19

ARTICULATED ROBOTS

SCARA ROBOTS





R.T.A. Robotics is an innovative, high-tech start-up, founded by R.T.A. srl in compliance with the Italian law DL 179/2012. It is focused on the robotic and industrial automation market with a dedicated technical team and a comprehensive portfolio of robotics solutions.


The growing technical and commercial sinergies between Automation and Robotics, reinforced by R.T.A.'s robust know-how and experience in industrial automation solutions, offer to R.T.A. Robotics' customers important growth opportunities.

As the "core" components of R.T.A. robots belong to R.T.A. mechatronics products portfolio since many years, the articulated and SCARA robotic high-end solutions ground themselves into a robust industrial automation environment.





# R.T.A. Robotics & University of Pavia: a strategic high-value partnership



R.T.A. Robotics has signed an important collaboration agreement with the Industrial Engineering Department of the University of Pavia, based on long-lasting mutual trust and cooperation between the two parties.

In the RAMSLAB - Research on Advanced Mechanical System Laboratory, a group of post-doc engineers is offering high-level technical support, working closely in team with R.T.A. Robotics technical staff.

From its side, R.T.A. opens the doors to University, in order to develop joint activities and exchange information and know-how in a continuous collaboration between University and private sector.







#### R.T.A. Robotics Solutions





With 7 models, among articulated robots and SCARA robots, R.T.A. Robotics offers a comprehensive range of industrial robotics solutions.

Suiting diverse applications and industries, R.T.A. robots are strongly integrated in R.T.A. motion control hardware and software architectures and offering flexible and easy-to-operate complete solutions.



# R.T.A. ROBOTICS SOLUTIONS ARE POWERED BY R.T.A. 45+ YEARS EXPERIENCE IN MOTION CONTROL



# Articulated robots main advantages

- Versatility
- Easy to set-up
- Repeatability
- Strength
- Singularity-free mechanics

# Typical applications, where strength and flexibility are required:

- Loader/unloader
- Pick and place
- Workpiece testing
- Palletizing
- Stacking
- Packaging



# SCARA robots main advantages

- Speed
- Integration
- Precision
- Connectivity
- Low maintenance

# Typical applications, where speed and precision are required:

- Assembling/Disassembling
- Pick and place
- Dispensing
- Sorting
- Product inspections
- End of line



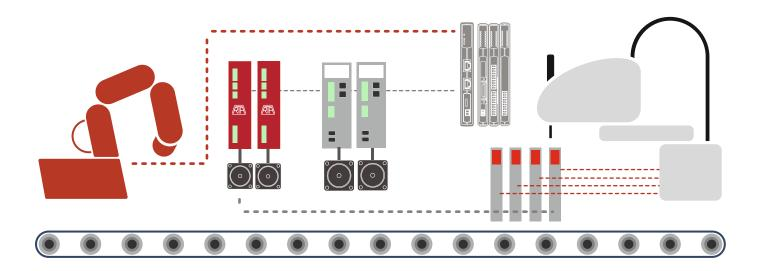
	Product line-up						
	Arti	culated ro	bots	SCARA robots			
MODEL	HORST 600	HORST 900	HORST 1400	RX3-400	RX6-500	RX6-600	RX6-700
NUMBER OF AXIS	6	6	6	4	4	4	4
MAX. RANGE	584 mm	905 mm	1425 mm	400 mm	500 mm	600 mm	700 mm
MAX. PAYLOAD	3 kg	5 kg	12 kg	3 kg	6 kg	6 kg	6 kg

# Strong integration with R.T.A. motion solutions

Handshaking between a robot and a complete motion control architecture can be technically challenging and it can require long time to set-up.

R.T.A. offers true robot and machine integration, thanks to its 45+ years experience in hardware solutions and a robust know-how in software engineering.

The result is a scalable coordinated system, which R.T.A. Robotics<sup>-</sup> team of software and hardware Engineers is very familiar with, for virtually any industrial application.





# R.T.A. Robotics Associations and Partners



**Siri** is the Italian Association of Robotics and Automation, which includes research institutions, universities, manufacturers, integrators, importers operating in the robotics and automation sectors among its associates.



Assolombarda is part of Confindustria (Italian Entrepreneurial Association) and it is the largest territorial association of the Italian entrepreneurial system. It gathers nearly 7000 companies, employing more than 420.000 workers in Northern Italy and several hundred thousands in the whole country.



University of Pavia is one of the oldest in the world and today it is a Research University with a leading role and top quality achievements in its 18 teaching Departments, in close association with public and private institutions, enterprises and companies.



ITS Lombardia Meccatronica is a tertiary education institute providing courses in various fields of mechatronics, aimed at graduates who want to further qualify their professional skills with high-level training and on-the-field internships in the associated companies.





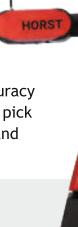




# HORST 600 Fast

Horst 600 Fast is a compact and lightweight 6 axis industrial robot, operating at high speed with top precision.

The small space requirements and the extremely high accuracy make it very appealing for short production cycles such as pick and place, handling and assembling of small components and precise positioning in general.



## Highlights

- 584 mm maximum range.
- Up to 3 kg payload.
- +/- 0.05 mm repeatability.

#### Main features

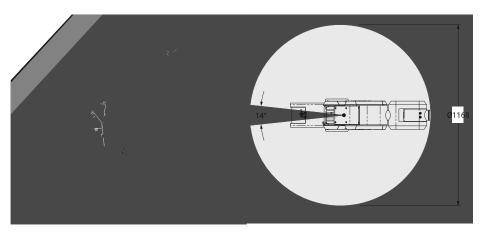
Number of axes	6
Maximum payload	3 kg <sup>1</sup>
Nominal load	2 kg
Maximum range	584 mm
Repeatability	+/- 0.05 mm
Protection	IP54
Weight	ca. 29 kg
Installation area	382 x 200 mm
Power supply	230 VAC, 50-60 Hz, 450 W/600 W

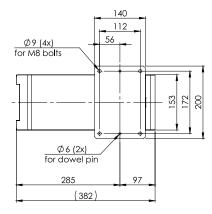
#### Axis data

Axis	Stroke	Max Speed
1	+/-173°	370°/s
2	- 64°/+115°	140°/s
3	- 176°/+41°	420°/s
4	+/-172°	1220°/s
5	+/-142°	940°/s
6	+/-300°	1280°/s

#### **Operating Range**

#### **Drilling pattern**









#### **User Interface**

HorstFX allows to easily create industrial robot programs without having to write textual codes.

The intuitive graphic interface has been developed for the included operating panel with touch screen, but it also works on desktop for maximum flexibility.



#### Horst 600 Fast includes

- Switch cabinet
- HorstFX software
- Robot control touch panel

#### Control and interfaces horstCONTROL

Dimensions (H x B x T)	313 mm x 174 mm x 446 mm
I/O connections on switch cabinet	20 digital input (expandable to 28) 18 digital output (expandable to 30)
I/O connections on tool flange	M8 male, 4-pin, angled, A-coded
I/O power supply	24V/7A at control 24V/2.5A at tool flange
Communication	TCP/IP 100-Mbit/s Ethernet [Web-Interface via HTTP]
Safety-relevant interfaces	Emergency stop [input and output]; Safety stop [input and output] in accordance with DIN EN ISO 10218-1
Fieldbus	Modbus/TCP Optional: Profinet

#### Upstream communication possibilites

Modbus TCP/IP via Ethernet port	Modbus TCP/IP
TCP/IP Sockets via Ethernet port	<u></u>

# Mobile robot base (available upon request)

A versatile multi-purpose platform equipped with emergency stop button, mounts for cabinet and panel and lockable door.

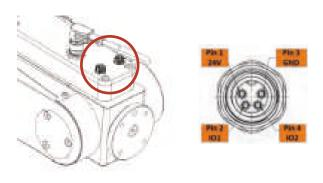
The aluminium base has multiple drilling patterns.



#### Tool connectivity

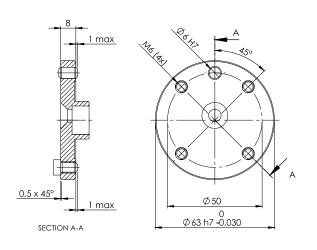
Each interface provides power and control signals for grippers and sensors.

- 2 digital inputs/outputs
- 24 VDC current



Electric grippers → No pneumatics → Easy maintenance

#### Tool mounting Flange





# HORST 900

Horst 900 is a 6 axis industrial robot carachterized by particularly high working speeds for its size. It offers an optimum ratio of range and payload, quickly handling loads of up to 5 kilograms in a compact working area. Its ideal application fields are fitting, assembling, screwing, palletizing, stacking and packaging.

# Highlights

- 905 mm maximum range.
- Up to 5 kg payload.
- +/- 0.05 mm repeatability.



#### Main features

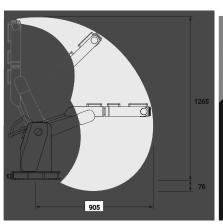
Maximum payload 5 kg¹  Nominal load 3 kg  Maximum range 905 mm  Repeatability +/- 0.05 mm  Protection IP54  Weight ca. 55 kg  Installation area 380 x 380 mm  Power supply 230 VAC, 50-60 Hz, 650 W/800 W	Number of axes	6
Maximum range 905 mm  Repeatability +/- 0.05 mm  Protection IP54  Weight ca. 55 kg  Installation area 380 x 380 mm  Power supply 230 VAC, 50-60 Hz,	Maximum payload	5 kg <sup>1</sup>
Repeatability +/- 0.05 mm  Protection IP54  Weight ca. 55 kg  Installation area 380 x 380 mm  Power supply 230 VAC, 50-60 Hz,	Nominal load	3 kg
Protection IP54  Weight ca. 55 kg  Installation area 380 x 380 mm  Power supply 230 VAC, 50-60 Hz,	Maximum range	905 mm
Weight ca. 55 kg Installation area 380 x 380 mm Power supply 230 VAC, 50-60 Hz,	Repeatability	+/- 0.05 mm
Installation area 380 x 380 mm  Power supply 230 VAC, 50-60 Hz,	Protection	IP54
Power supply 230 VAC, 50-60 Hz,	Weight	ca. 55 kg
, , ,	Installation area	380 x 380 mm
	Power supply	· · · · · · · · · · · · · · · · · · ·

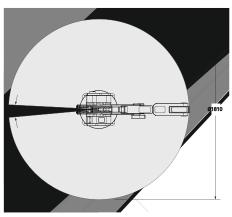
#### Axis data

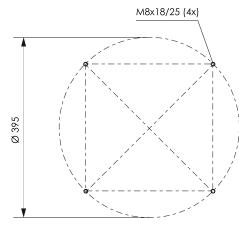
AX1S	Stroke	Max Speed
1	±176°	280°/s
2	-16°/+86.5°	150°/s
3	-67°/+ 42°	300°/s
4	±171°	900°/s
5	±119°	750°/s
6	±300°	1150°/s

#### **Operating Range**

#### **Drilling pattern**











#### **User Interface**

HorstFX allows to easily create industrial robot programs without having to write textual codes.

The included operating panel with touch screen, but it also works on desktop for maximum flexibility.



#### Horst 900 includes

- Switch cabine
- HorstFX software
- Robot control touch panel

#### Control and interfaces horstCONTROL

Dimensions (H x B x T)	313 mm x 174 mm x 446 mm
I/O connections on switch cabinet	20 digital input (expandable to 28) 18 digital output (expandable to 30)
I/O connections on tool flange	M8 male, 4-pin, angled, A-coded
I/O power supply	24V/7A at control 24V/2.5A at tool flange
Communication	TCP/IP 100-Mbit/s Ethernet [Web-Interface via HTTP]
Safety-relevant interfaces	Emergency stop [input and output]; Safety stop [input and output] in accordance with DIN EN ISO 10218-1
Fieldbus	Modbus/TCP Optional: Profinet

#### Upstream communication possibilites

Modbus TCP/IP via I	Ethernet port
---------------------	---------------



TCP/IP Sockets via Ethernet port



# Mobile robot base (available upon request)

A versatile multi-purpose platform equipped with emergency stop button, mounts for cabinet and panel and lockable door.

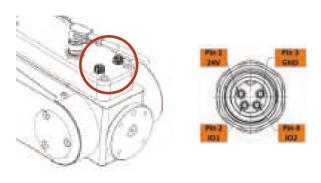
The aluminium base has multiple drilling patterns.



#### Tool connectivity

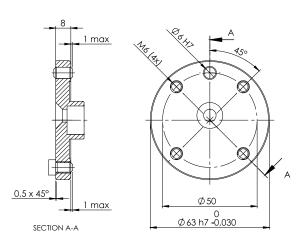
Each interface provides power and control signals for grippers and sensors.

- 2 digital inputs/outputs
- 24 VDC current



Electric grippers → No pneumatics → Easy maintenance

#### Tool mounting Flange





# HORST 1400

HORST 1400 is the ideal robotic solution for a wide variety of industrial automation tasks in logistics, handling plastic, wood or metal parts with an extended operating range. Robust, strong, but highly accurate, HORST 1400 provides high performances in all sectors and applications, handling payloads of up to 12 kg with high repeat accuracy.

# Highlights

- 1425 mm maximum range.
- Up to 12 kg payload.
- ±0.1 mm repeatability.



#### Main features

Number of axes	6
Maximum payload	12 kg <sup>1</sup>
Nominal load	8 kg
Maximum range	1425 mm
Repeatability	±0.1 mm
Protection	IP54
Weight	ca. 150 kg
Installation area	474 x 474 mm
Power supply	230 VAC, 50-60 Hz, 850 W/1000 W

#### Axis data

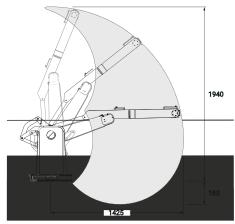
AXIS	Range of movement	Speed
1	±177°	175°/s
2	-13°/+85°	50°/s
3	-59°/+54°	100°/s
4	±171°	850°/s
5	±117°	780°/s
6	±300°	1050°/s

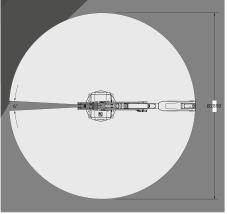
#### **Operating Range**

# Ø 490

#### **Drilling pattern**

4 X M10X25









#### **User Interface**

HorstFX allows to easily create industrial robot programs without having to write textual codes.

The intuitive graphic interface with touch screen operating panel and for touch screens in general, but it also works on desktop for maximum flexibility.



#### Horst 1400 includes

- Switch cabinet
- HorstFX software
- Robot control touch panel

#### Control and interfaces horstCONTROL

Dimensions (H x B x T)	313 mm x 174 mm x 446 mm
I/O connections on switch cabinet	20 digital input (expandable to 28) 18 digital output (expandable to 30)
I/O connections on tool flange	M8 male, 4-pin, angled, A-coded
I/O power supply	24V/7A at control 24V/2.5A at tool flange
Communication	TCP/IP 100-Mbit/s Ethernet [Web-Interface via HTTP]
Safety-relevant interfaces	Emergency stop [input and output]; Safety stop [input and output] in accordance with DIN EN ISO 10218-1
Fieldbus	Modbus/TCP Optional: Profinet

#### Upstream communication possibilites

Modbus TCP/IP via Ethernet port	Modbus TCP/IP
TCP/IP Sockets via Ethernet port	<u></u>

# Mobile robot base (available upon request)

A versatile multi-purpose platform equipped with emergency stop button, mounts for cabinet and panel and lockable door.

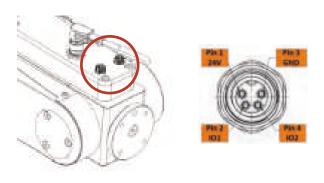
The aluminium base has multiple drilling patterns.



#### Tool connectivity

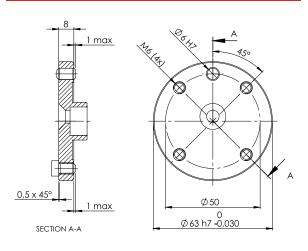
Each interface provides power and control signals for grippers and sensors.


- 2 digital inputs/outputs
- 24 VDC current



Electric grippers → No pneumatics → Easy maintenance

#### Tool mounting Flange











# RX3-400

With its 400 mm horizontal reach and 3 kg payload, the RX3-400 SCARA robot is the ideal solution for small-scale assembly, pick and place, inspection and packaging applications requiring agility and high speed.



## Highlights

- 400 mm maximum range
- Up to 3 Kg Payload
- 5984 mm/s complex speed

#### Main features

4	
3 kg	
1 kg	
400 mm	
IP20	
15 kg	
180x140 mm	
230 VAC, 50-60 Hz, 500 V	

#### Axis data

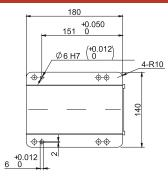
Axis	Repeatability	Stroke	Max Speed	
1	± 0.02 mm	± 132°	600°/s	Complex
2	± 0.02 mm	± 141°	600°/s	Speed 5984 mm/s
3	± 0.015 mm	0¤150 mm	1100 mm/s	
4	± 0.01°	± 360°	2000°/s	

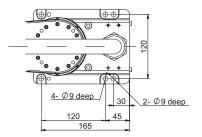
#### **Operating Range**

# Max radial contact **B** 225 G 325 6 20

- A Lenght-Arm #1 & Arm#2 (mm)
- B Lenght-Arm #1 (mm)
- C Lenght-Arm #2 (mm)
- D Motion range-Joint #1 (°)
- E Motion range-Joint #2 (°)
- F Motion range (mm)
- G Motion range of backside (mm)
- H Motion range (mm)

#### **Drilling Pattern**







# Integration efficiency

Full integration with a selection of EtherCAT TRIO MOTION controllers, synchronizing multiple machine and robot axes within the native Trio software environment. The Controller has integrated robot path planning and can be programmed to control more of the machine solution and integrate machine elements, including additional axes Such a coordinated system simplifies the programming and maximizes performances.



#### **Upstream Communication Possibilities**

Modbus TCP/IP Via Ethernet Port



TCP/IP Sockets Via Ethernet Port

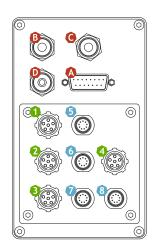




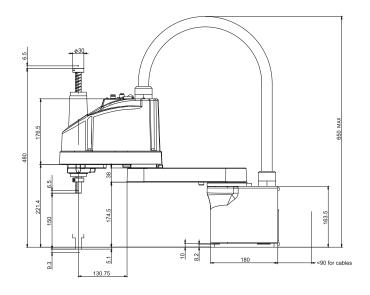
#### Connectivity

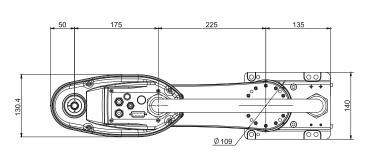
The RX3-400 SCARA gives the possibility to connect compressed air systems and electrical power via a 15 pin D-SUB connector for pneumatic and electrical end.





#### **Mechanical Dimension**







# RX6-500

The RX6-500 SCARA robot is a great choice for precise mechanical assembly, material handling, packaging, and screw driving industrial applications. Compact and light weighted, it has a payload capacity of up to 6 kg and 500 mm armreach.



## Highlights

- 500 mm maximum range
- Up to 6 Kg Payload
- 6094 mm/s complex speed

#### Main features

Maximum payload 6 kg  Nominal load 2 kg  Maximum range 500 mm  Protection IP20  Weight 18 kg  Installation area 195x169 mm  Power supply 230 VAC,	
Maximum range 500 mm  Protection IP20  Weight 18 kg  Installation area 195x169 mm	
Protection IP20 Weight 18 kg Installation area 195x169 mm	
Weight 18 kg Installation area 195x169 mn	
Installation area 195x169 mn	
Power supply 230 VAC,	n
50-60 Hz, 8	800 V

#### Axis data

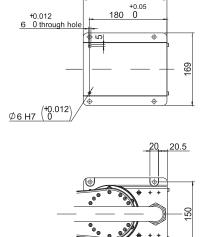
Axis	Repeatability	Stroke	Max Speed	
1	± 0.025 mm	± 132°	375°/s	Complex
2	± 0.025 mm	± 150°	588°/s	Speed 6094 mm/s
3	± 0.015 mm	0¤200 mm	1100 mm/s	
4	± 0.01°	± 360°	2000°/s	

#### **Operating Range**

# F 138. **G** 425.6

- A Lenght-Arm #1 & Arm#2 (mm)
- B Lenght-Arm #1 (mm)
- C Lenght-Arm #2 (mm)
- D Motion range-Joint #1 (°)
- E Motion range-Joint #2 (°)
- F Motion range (mm)
- G Motion range of backside (mm)

#### **Drilling Pattern**







Full integration with a selection of EtherCAT TRIO MOTION controllers, synchronizing multiple machine and robot axes within the native Trio software environment. The Controller has integrated robot path planning and can be programmed to control more of the machine solution and integrate machine elements, including additional axes Such a coordinated system simplifies the programming and maximizes performances.



#### **Upstream Communication Possibilities**

Modbus TCP/IP Via Ethernet Port



TCP/IP Sockets Via Ethernet Port

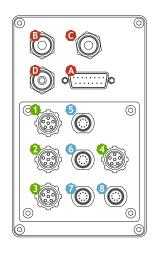




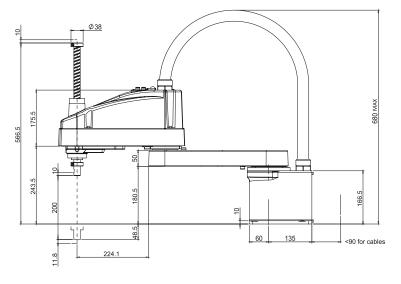
#### Connectivity

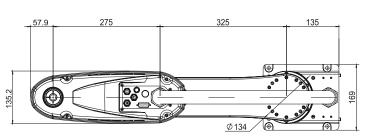
The RX6-500 SCARA gives the possibility to connect compressed air systems and electrical power via a 15 pin D-SUB connector for pneumatic and electrical end.





#### **Mechanical Dimension**







# RX6-600

The RX6-600 SCARA robot features a maximum operating range of 600 mm and up to 6 kg payload. Sitting in a small footprint, it offers high performance and reliability where precision and speed are required.



## Highlights

- 600 mm maximum range
- Up to 6 Kg Payload
- 7403 mm/s complex speed

#### Main features

Number of axes	4
Maximum payload	6 kg
Nominal load	2 kg
Maximum range	600 mm
Protection	IP20
Weight	18 kg
Installation area	195x169 mm
Power supply	230 VAC, 50-60 Hz, 800 W

#### Axis data

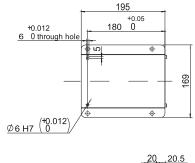
Axis	Repeatability	Stroke	Max Speed	
1	± 0.025 mm	± 132°	375°/s	Complex
2	± 0.025 mm	± 150°	588°/s	Speed 7403 mm/s
3	± 0.015 mm	0¤200 mm	1100 mm/s	
4	± 0.01°	± 360°	2000°/s	

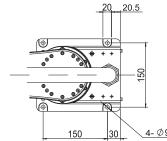
#### **Operating Range**

# E±150 C 275 Max radial reach Max radial contact A 600 R569 G 492.5 G 492.5 base mounting face

- A Lenght-Arm #1 & Arm#2 (mm)
- B Lenght-Arm #1 (mm)
- C Lenght-Arm #2 (mm)
- D Motion range-Joint #1 (°)
- E Motion range-Joint #2 (°)
- 2 Motion range content
- F Motion range (mm)
  G Motion range of backside (mm)
- H Motion range (mm)

#### **Drilling Pattern**









Full integration with a selection of EtherCAT TRIO MOTION controllers, synchronizing multiple machine and robot axes within the native Trio software environment. The Controller has integrated robot path planning and can be programmed to control more of the machine solution and integrate machine elements, including additional axes Such a coordinated system simplifies the programming and maximizes performances.



#### **Upstream Communication Possibilities**

Modbus TCP/IP Via Ethernet Port



TCP/IP Sockets Via Ethernet Port

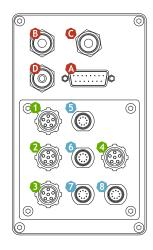




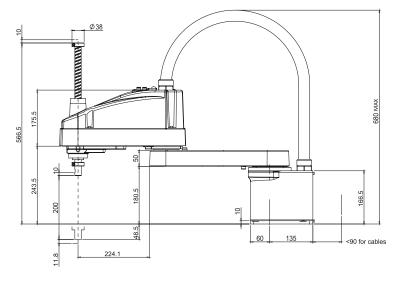
#### Connectivity

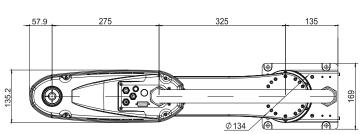
The RX6-600 SCARA gives the possibility to connect compressed air systems and electrical power via a 15 pin D-SUB connector for pneumatic and electrical end.





#### **Mechanical Dimension**







# RX6-700

RX6-700 is a robust high-cycle SCARA robot with arm length 700mm and 6kg maximum payload. It is perfect for applications requiring high speed and a wider operating area.



# Highlights

- 700 mm maximum range
- Up to 6 Kg Payload
- 7403 mm/s complex speed

#### Main features

Number of axes	4
Maximum payload	6 kg
Nominal load	2 kg
Maximum range	700 mm
Protection	IP20
Weight	19 kg
Installation area	195x169 mm
Power supply	230 VAC, 50-60 Hz, 800 W

#### Axis data

Axis	Repeatability	Stroke	Max Speed	
1	± 0.025 mm	± 132°	375°/s	Complex
2	± 0.025 mm	± 150°	588°/s	Speed 7403 mm/s
3	± 0.015 mm	0¤200 mm	1100 mm/s	
4	± 0.01°	± 360°	2000°/s	

#### **Operating Range**

# Max radial contact 700 C Lenght-Arm #2 (mm)

#### A Lenght-Arm #1 & Arm#2 (mm)

B Lenght-Arm #1 (mm)

D Motion range-Joint #1 (°)

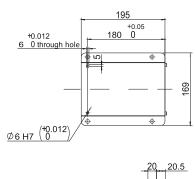
E Motion range-Joint #2 (°)

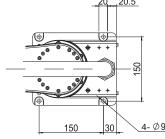
F Motion range (mm)

G Motion range of backside (mm)

H Motion range (mm)

#### **Drilling Pattern**







# Integration efficiency

Full integration with a selection of EtherCAT TRIO MOTION controllers, synchronizing multiple machine and robot axes within the native Trio software environment. The Controller has integrated robot path planning and can be programmed to control more of the machine solution and integrate machine elements, including additional axes Such a coordinated system simplifies the programming and maximizes performances.



#### **Upstream Communication Possibilities**

Modbus TCP/IP Via Ethernet Port



TCP/IP Sockets Via Ethernet Port

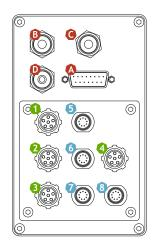





#### Connectivity


The RX6-700 SCARA gives the possibility to connect compressed air systems and electrical power via a 15 pin D-SUB connector for pneumatic and electrical end.





#### **Mechanical Dimension**







#### R.T.A. Robotics - Headquarters

Via E. Mattei 15, Fraz. Divisa - 27020 MARCIGNAGO (PV) ITALY T +39.0382.929.855 | F +39.0382.929.150

#### R.T.A. Robotics - India office

SCMC House, 16/6, 3rd Floor, Vishal Nagal Road, Pimple Nilakh Pune 411 027 - Maharashtra, INDIA T +91 942.250.744.5

info@rta-robotics.it | www.rta-robotics.it

